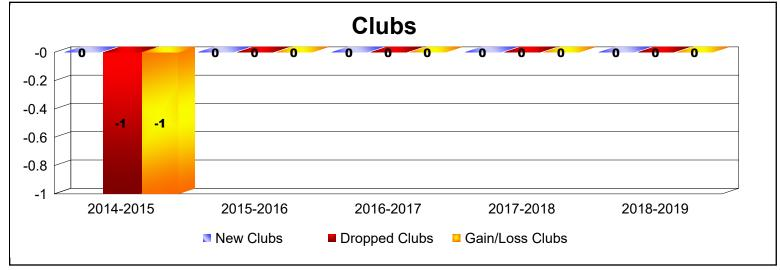
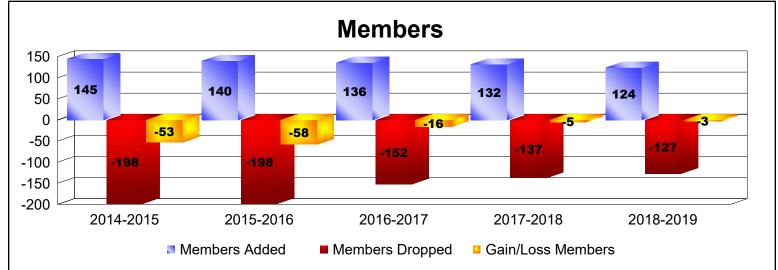
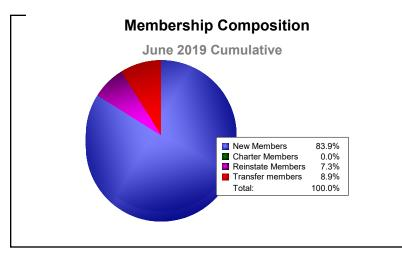
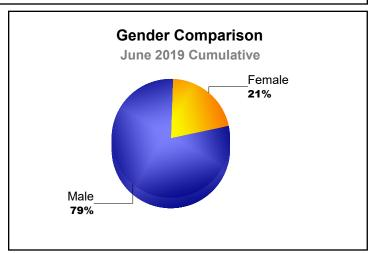
District 108IA3 As of June 2019 Cumulative

Year	New Clubs	Dropped Clubs	Gain/ Loss Clubs	New Members	Charter Members	Reinstate Members	Transfer Members	Total Member Added	Total Members Dropped	Gain/ Loss Members
2014-2015	0	-1	-1	110	10	9	16	145	-198	-53
2015-2016	0	0	0	122	0	7	11	140	-198	-58
2016-2017	0	0	0	121	0	2	13	136	-152	-16
2017-2018	0	0	0	122	0	6	4	132	-137	-5
2018-2019	0	0	0	104	0	9	11	124	-127	-3
Average	0	0	0	116	2	7	11	135	-162	-27









MBR0065 Page 1 of 1 10/23/2019 1:29:17PM